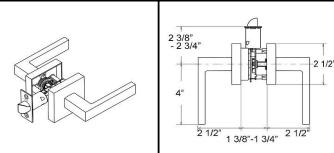
# BETTER HOME PRODUCTS

### FOREST HILL COLLECTION SPECIFICATIONS

#### SATIN NICKEL FINISH



### BHP

# ITEM# 63115SN - Passage Set ITEM# UL63115SN - UL Listed

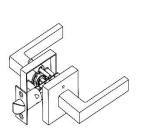
Grade III tubular passage set. Solid zinc cast construction. **Door Prep** - Crossbore 2 1/8", Edge Bore 1", Latch Face 1"x2 1/4" **Door Thickness** - 1 3/8" to 1 3/4"

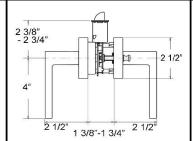
Function: Both levers always free

**Strike** - Full lip radius corner standard. Other options available **Latch** - 1/2" throw bolt, 2 3/8" or 2 3/4" backset adjustable. Radius

corner face plate standard. Other options available

Door Handing - Non-handed





## BHP ITEM# 63215SN - Privacy Set

Grade III tubular privacy set. Solid zinc cast construction.

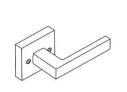
Door Prep - Crossbore 2 1/8", Edge Bore 1", Latch Face 1"x2 1/4"

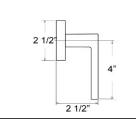
Door Thickness - 1 3/8" to 1 3/4"

**Function** - Outside lever locked by push button inside, inside lever always free. Also can be opened by emergency key out side **Strike** - Full lip radius corner standard. Other options available

**Latch** - 1/2" throw bolt, 2 3/8" or 2 3/4" backset adjustable. Radius corner face plate standard. Other options available

Door Handing - Reversible.





### BHP ITEM# 63315SN - Dummy Lever

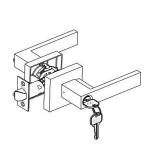
Grade III dummy lever. Solid zinc cast construction.

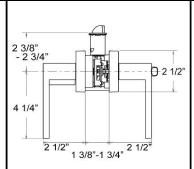
**Door Prep** - Surface mounted with 2 exposed mounting screws. No door prep needed

Door Thickness - greater than 1"

**Function**: Fixed lever, for doors where only a pull / push is required.

Door Handing - Non-handed





# BHP ITEM# 63515SN - Entry Set ITEM# UL63515SN - UL Listed

All metal components with inner anti-pick shield

Door Prep - Crossbore 2 1/8", Edge Bore 1", Latch Face 1"x2 1/4" Door Thickness - 1 3/8" to 1 3/4"

Function: Locked or unlocked by key out side or turn-piece inside.

Cylinder - 5 pin KW1 keyway. Other options available

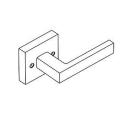
Cylinder - 5 pin Kw r keyway. Other options available

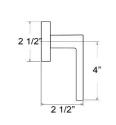
Strike - Full lip radius corner standard. Other options available Latch - 1/2" throw bolt, 2 3/8" or 2 3/4" backset adjustable. Radius

Laten - 1/2 throw boil, 2 3/6 of 2 3/4 backset adjustable. Radius

corner face plate standard. Other options available

Door Handing - Non-handed





#### (BHP) ITEM# 63915SN - Handleset Trim Lever

Grade III handleset trim lever, works for all BHP offering handlesets. Solid zinc cast construction.

Door Prep - See BHP handleset door prep

**Door Thickness** - 1 3/8" to 1 3/4" **Function**: Lever always free

Door Handing - Non-handed

\*\* Packed with a square shape style match deadbolt backplate for handleset