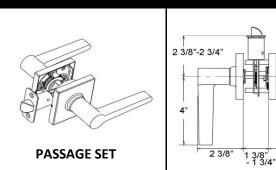
# ETTER HOME PRODUCTS

# TREASURE ISLAND COLLECTION SPECIFICATIONS

2 9/16

2 3/8

2 3/8"



# (BHP) ITEM# 51115SN - Satin Nickel Finish 51144BLK - Matte Black Finish 51188CH - Chrome Finish

Grade III tubular passage set. All metal components

Door Prep - Crossbore 2 1/8", Edge Bore 1", Latch Face 1"x2 1/4"

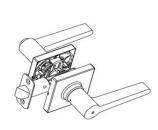
Door Thickness - 1 3/8" to 1 3/4" Function: Both levers always free

Strike - Full lip radius corner standard. Other options available

Latch - 1/2" throw bolt, 2 3/8" or 2 3/4" backset adjustable. Radius

corner face plate standard. Other options available

Door Handing - Non handed



2 3/8"-2 3/4" 2 9/16 4"

1 3/8" - 1 3/4"

2 9/16

# (BHP)

### ITEM# 51215SN - Satin Nickel Finish 51244BLK - Matte Black Finish 51288CH - Chrome Finish

Grade III tubular privacy set. All metal components Door Prep - Crossbore 2 1/8", Edge Bore 1", Latch Face 1"x2 1/4" Door Thickness - 1 3/8" to 1 3/4"

Function - Outside lever locked by push button inside, inside lever always free. Outside lever also can be opened by emergency key Strike - Full lip radius corner standard. Other options available Latch - 1/2" throw bolt, 2 3/8" or 2 3/4" backset adjustable. Radius corner face plate standard. Other options available

Door Handing - Non handed

**PRIVACY SET** 

# (BHP)

## ITEM# 51315SN - Satin Nickel Finish 51344BLK - Matte Black Finish 51388CH - Chrome Finish

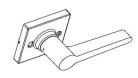
Grade III dummy lever. All metal components

Door Prep - Surface mounted with 2 exposed mounting screws. No door prep needed

Door Thickness - greater than 1"

Function: Active lever, for doors where only a pull / push is required.

Door Handing - Non handed



**DUMMY LEVER** 

## (BHP) ITEM# 51515SN - Satin Nickel Finish 51544BLK - Matte Black Finish 51588CH - Chrome Finish

Grade III tubular Lever-Lever entry set. All metal components Door Prep - Crossbore 2 1/8", Edge Bore 1", Latch Face 1"x2 1/4"

Door Thickness - 1 3/8" to 1 3/4"

Function: Both sides locked or unlocked by key out side or center turn piece inside

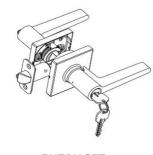
Cylinder - 5 pins, Kwikset® KW 1 keyway

Strike - Full lip round radius standard. Other options available

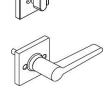
Latch - 1/2" throw dead latch, 2 3/8" or 2 3/4" backset adjustable.

Radius corner face plate standard. Other options available

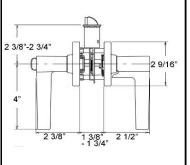
Door Handing - Non handed



**ENTRY SET** 



TRIM LEVER



1 1/8"

2 1/2

2 1/2



# BHP ITEM# 51915SN - Satin Nickel Finish 51944BLK - Matte Black Finish 51988CH - Chrome Finish

Grade III handleset trim lever, works for all BHP offering handlesets. All metal components

Door Prep - See BHP handleset door prep

Door Thickness - 1 3/8" to 1 3/4" Function: Lever always free

Door Handing - Non handed

\*\* Packed with a square shape style match deadbolt backplate for handleset